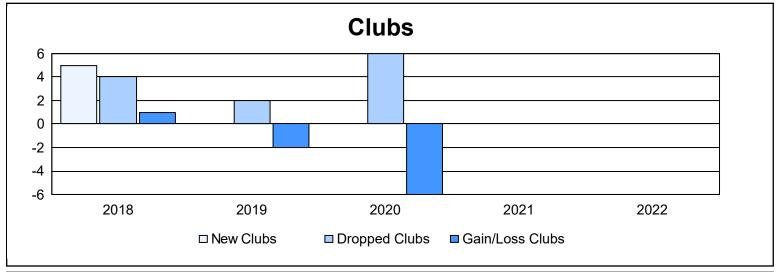
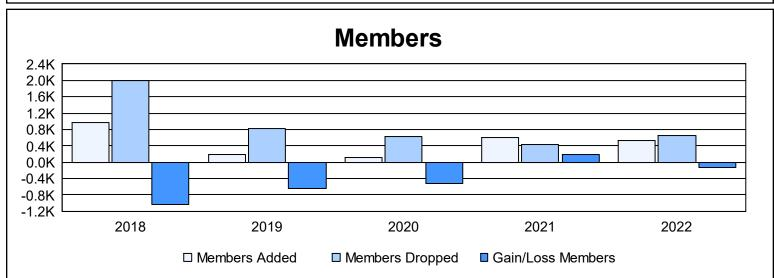
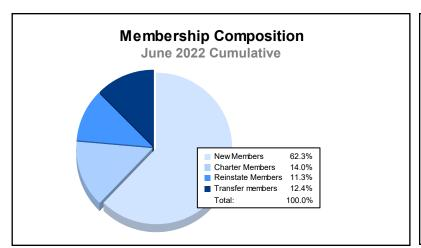
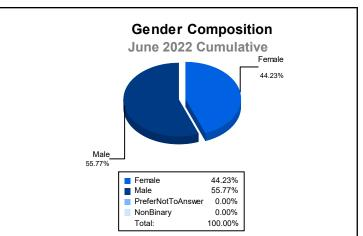
District 386 As of June 2022 Cumulative

Year	New Clubs	Dropped Clubs	Gain/ Loss Clubs	New Members	Charter Members	Reinstate Members	Transfer Members	Total Member Added	Total Members Dropped	Gain/ Loss Members
2017-2018	5	4	1	619	252	63	25	959	2,001	-1,042
2018-2019	0	2	-2	128	31	3	21	183	822	-639
2019-2020	0	6	-6	0	60	43	11	114	631	-517
2020-2021	0	0	0	477	54	26	58	615	431	184
2021-2022	0	0	0	326	73	59	65	523	655	-132
Average	1	2	-1	310	94	39	36	479	908	-429









MBR0065 Page 2 of 2 12/7/2022 2:53:46PM